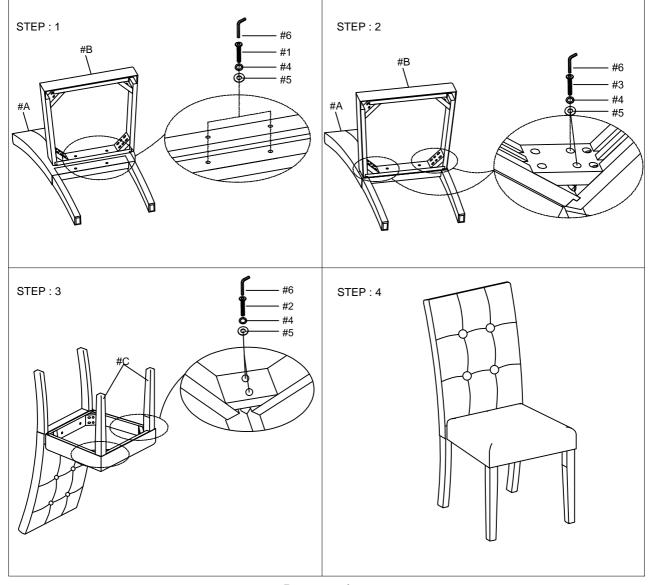
Assembly Instruction DINING CHAIR W50443739

Thank you for purchasing this quality product. Be sure to check all packing materials carefully for small parts, which may have come loose inside the carton during shipment. Identify and count all items and compare with the parts list and/or hardware list shown below.

PARTS LIST			
No.	DESCRIPTION	SKETCH	Q'TY
А	BACK FRAME WITH CUSHION		1
В	SEAT FRAME WITH CUSHION		1
С	FRONT LEFT LEG		2

HARDWARE LIST			
No.	DESCRIPTION	SKETCH	Q'TY
1	ALLEN BOLT (5/16" x 1-3/4"mm)	(i)	2
2	ALLEN BOLT (5/16" x2-1/4"mm)	(i)	4
3	ALLEN BOLT (5/16" x3-1/4"mm)	(i)	4
4	SPRING WASHER (5/16 ")	0	10
5	FLAT WASHER (5/16 ")	0	10
6	ALLEN KEY M5		1



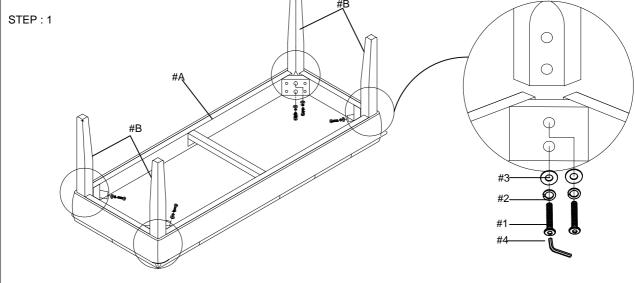
Page 1 of 1

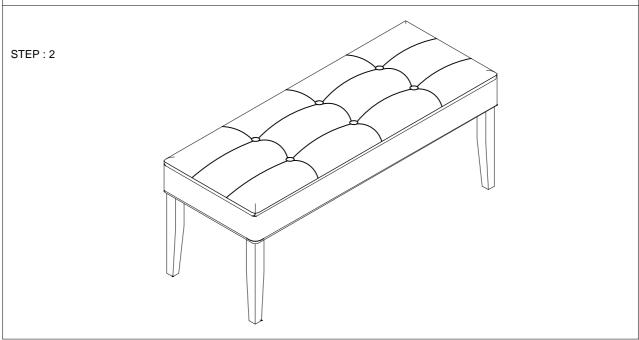
Assembly Instruction DINING BENCH W50443740

Thank you for purchasing this quality product. Be sure to check all packing materials carefully for small parts, which may have come loose inside the carton during shipment. Identify and count all items and compare with the parts list and/or hardware list shown below.

PARTS LIST			
No.	DESCRIPTION	SKETCH	Q'TY
А	SEAT CUSHION		1
В	LEGS	€	4

HARDWARE LIST			
No.	DESCRIPTION	SKETCH	Q'TY
1	ALLEN BOLT (5/16" x 2-1/4"mm)	()	8
2	SPRING WASHER (5/16 ")		8
3	FLAT WASHER (5/16 ")	0	8
4	ALLEN KEY M5		1





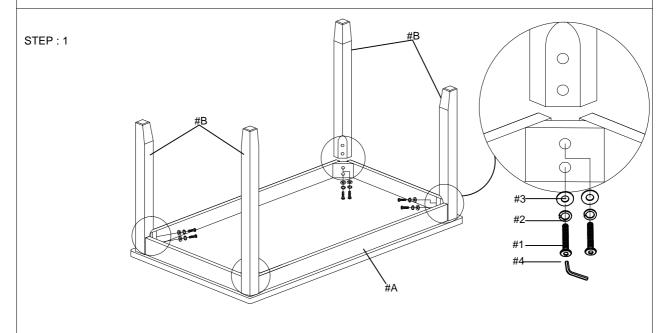
Page 1 of 1

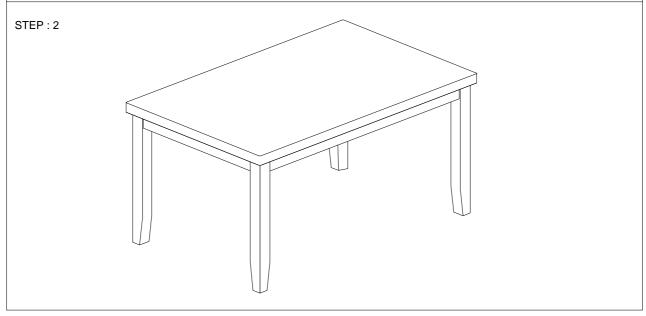
Assembly Instruction DINING TABLE W50443738

Thank you for purchasing this quality product. Be sure to check all packing materials carefully for small parts, which may have come loose inside the carton during shipment. Identify and count all items and compare with the parts list and/or hardware list shown below.

PARTS LIST			
No.	DESCRIPTION	SKETCH	Q'TY
А	TABLE TOP		1
В	TABLE LEGS	□	4

HARDWARE LIST			
No.	DESCRIPTION	SKETCH	Q'TY
1	ALLEN BOLT (5/16" x 2-1/2"mm)	(i)	8
2	SPRING WASHER (5/16 ")	0	8
3	FLAT WASHER (5/16 ")	0	8
4	ALLEN KEY M5		1





Page 1 of 1