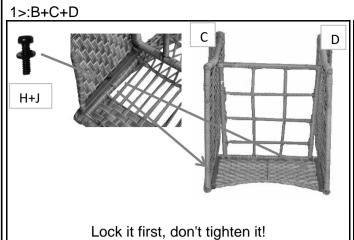
3PCS WICKER SWIVEL CONVEERSATION SET -SWIVEL CHAIR

Parts List:

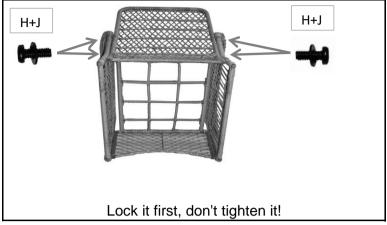
NO.	part	Diagram	Qty pcs
А	Chair Back		2
В	Seat Panel		2
С	Left Arm		2
D	Right Arm		2
E	Chair Base		2
F	Chair Bracket	H	2
G	Screws	M6*45mm	8
Н	Screws	M6*35mm	16
I	Nuts		8
J	Washers	0	24
К	Seat Cushion		2
L	Back Cushion		2
М	Allen Wrench		1
N	Wrench		1

WARNING: Chair is for sitting/lying purpose only. It is not to be used for standing purposes and will not function as a stool or step-ladder. Use on even surfaces only.Improper use of this product or failure to use as directed may result in injury. Not intended for commercial use.

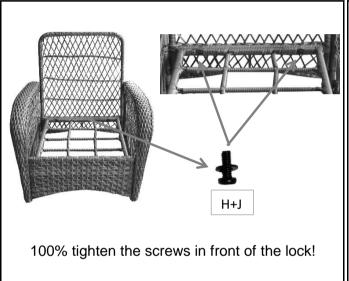




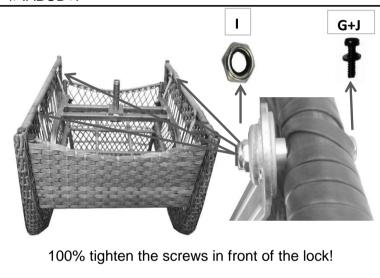
2>: A+BCD




3>:ABCD



4>:ABCD+F



5>:ABCDF+E



6>:ABCDFE+K+L



Put the seat cushion(K) and the back cushion(L) on the chair.

The chair is full assembled now.

Assembly Instructions

Parts List(END TABLE):

NO.	part	Diagram	Qty pcs
A	Table Top		1
В	Table Leg	The second secon	4
С	Table Shelf		1
D	Screws	7	12
Е	Washers	0	12
F	Allen Wrench		1

