
ASSEMBLY INSTRUCTIONS



Return & Warranty policy:

- --We strive to offer the highest quality products, and we also try our best to satisfy each and every customer that orders from us with replacement parts/or service as needed.
- --If the item is damaged or defective, please take photos as evidence for replacements and refunds.
- --Please do not return to store, contact the seller if you have any trouble with this product.

PART LIST:

NO	DESCRIPTION	SKETCH	QTY
А	LOUNGE CHAIR FRAME	A	1PC
В	TWO-PERSON SEAT FRAME	B	1PC
С	PILLOW	C	2PCS
D	CUSHION	D	3PCS

DIAGRAM 1 Put the pillow (C)and cushion (D) on the lounge chair frame (A).

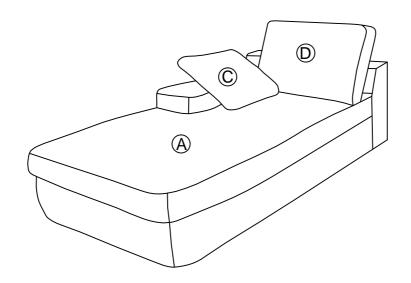


DIAGRAM 2 Put the pillow (C) and cushions (D) on the two-person seat frame (B).

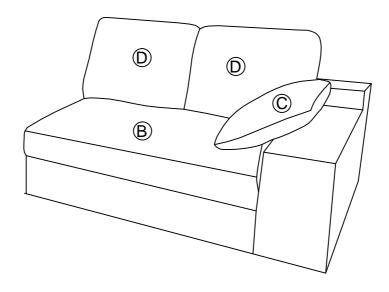



DIAGRAM 3



COMPLETE