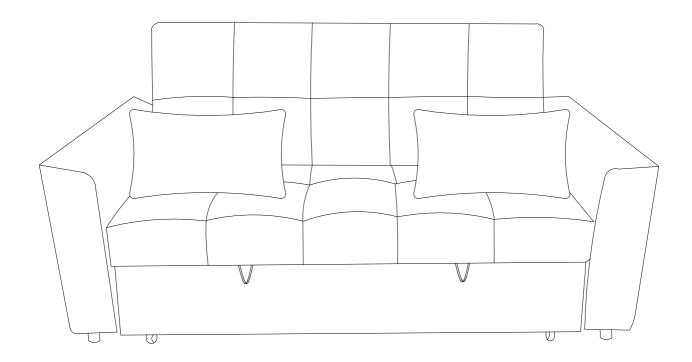
# **Assembly Instructions**

Your chair comes packaged in one box. Carefully remove all of components from the packaging and set aside for assembly.

CAUTION:
DO NOT use any sharp objects to open plastic wrapped components as damage to product or components may result.



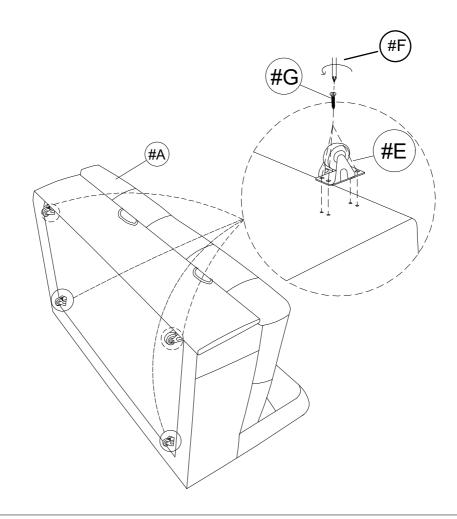
#### **PARTS LIST**

PART	DRAWING	DESCRIPTION	QTY
A		Seat frame	1
В	0 0	Arm (L&R)	2
С		Pillow	2

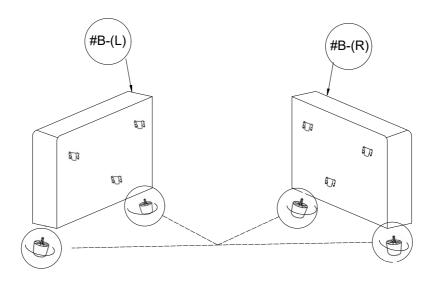
#### HARDWARE LIST

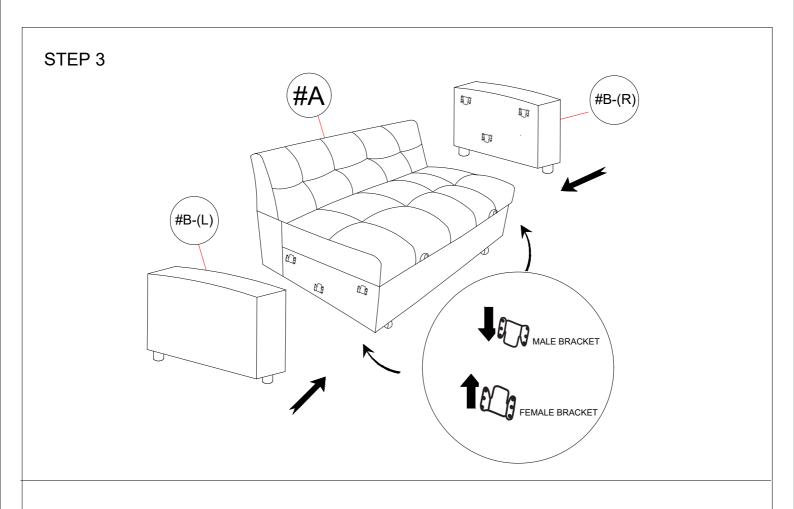
PART	DRAWING	DESCRIPTION	QTY
D		LEG	4
E		Roller	4
F		Screwdriver	1
G	Глин	Seif-tapping	8

STEP 1

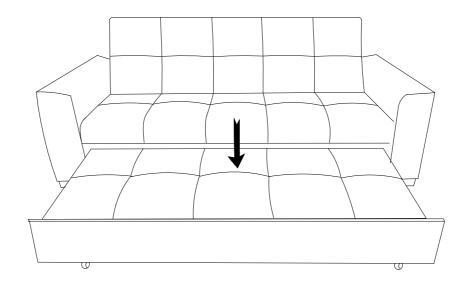


STEP 2

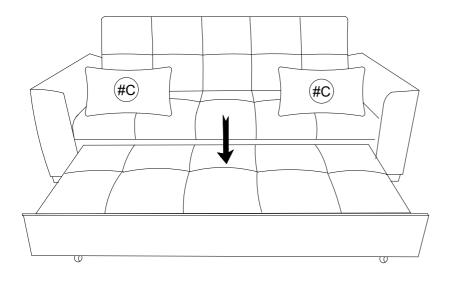








#### STEP 5



### COMPLETED!

