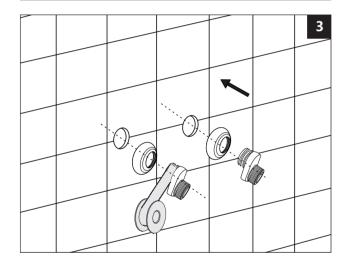
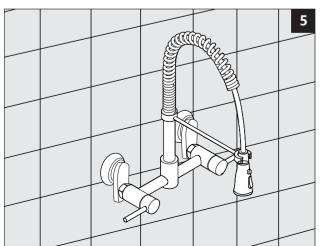
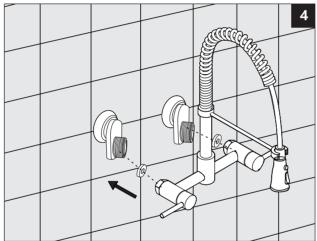
INSTALLATION STEPS

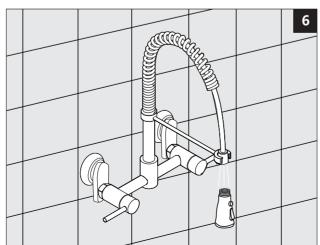
COLD



НОТ

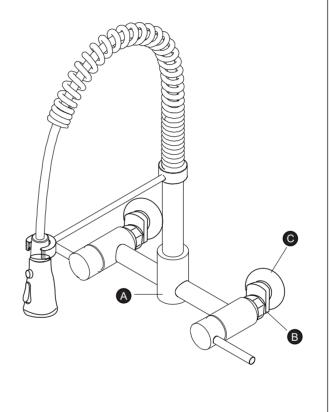






PARTS LIST

2



No.	Description
Α	Faucet Body
В	Z-shaped Flex-Foot
С	Mounting Screw Nut

WALL MOUNTED KITCHEN FAUCET

Installation instruction



MB/BN/BG/CH/ORB

CARE INSTRUCTIONS

Rinse the product with clear water. Dry the product with a soft cloth.

DO NOT:

Use abrasive cleansers, cloths, or paper towels. Use any cleaning agents containing acid, polish, wax, alcohol, ammonia, bleach, solvent or any other corrosive or harsh cheminalc cleansers.

RECOMMENDED TOOLS

Plumber's putty







