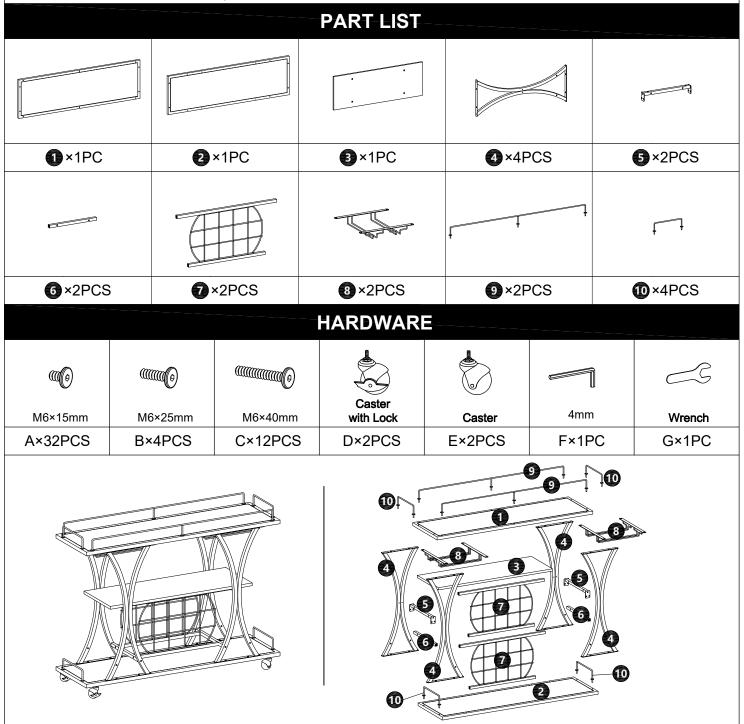
ASSEMBLY INSTRUCTION WINE/BAR CART

- 1. Extra Screws of A/B/C are provided in case of any screws missing in the boxes.
- 2. Please take the time to identify and count all parts as well as the hardware to this product.



NOTED:

- 1. It is recommended that this item should be assembled by two adults.
- 2. Assemble this item on a soft surface, such as cardboard or carpet, to protect finish.

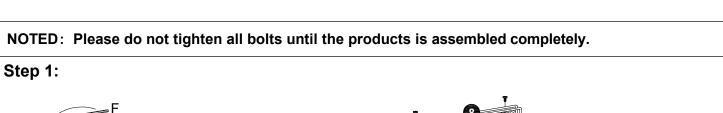
For product assistance and warranty information, please contact the seller before return this product.

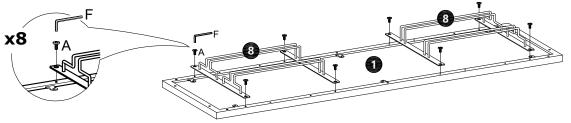
Please provide us with following information, so that it will be easier to resolve your problem smoothly.

1. Order ID:

2. Pictures of Your Items Damage or Parts Missing:

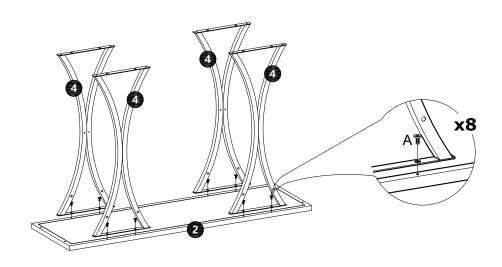
THANK YOU FOR PURCHASING OUR FURNITURE, IT IS AN HONOR TO BE IN YOUR HOME!





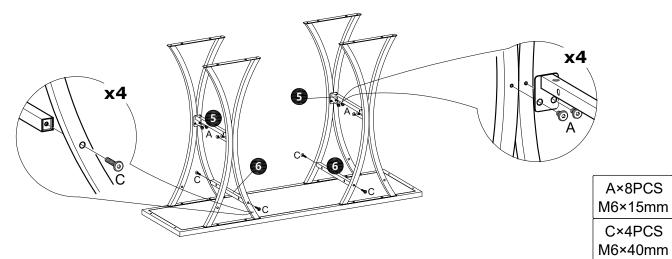
A×8PCS M6×15mm

Step 2:

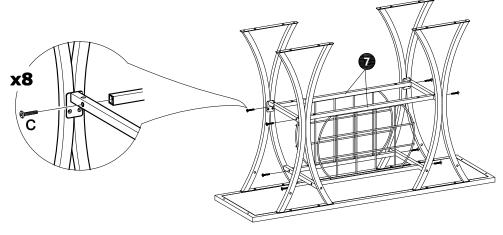


A×8PCS M6×15mm

Step 3:







C×8PCS M6×40mm

