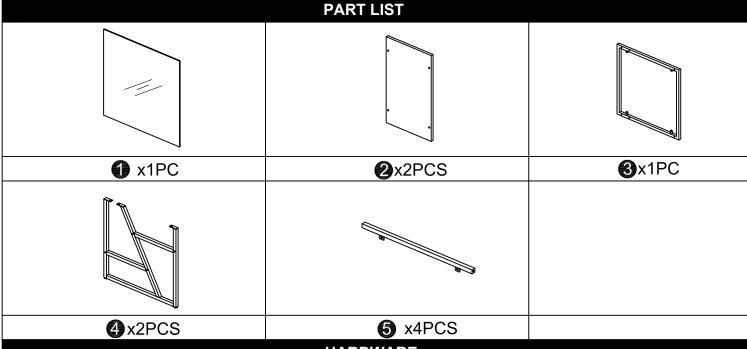
ASSEMBLY INSTRUCTION

Coffe Table

- 1.Extra Screws of B/C/D are provided in case of any screws missing in the boxes.
- 2. Please take the time to identify and count all parts as well as the hardware to this product.



HARDWARE			
	Dumm	9)0000000000000000000000000000000000000	
	M6*12mm	M6*40mm	
A x1PC	B x14PCS	C x8PCS	D x4PCS

Noted:

- 1.It is recommended that this item should be assembled by two adults.
- 2. Assemble this item on a soft surface. such as cardboard or carpet. to protect finish.

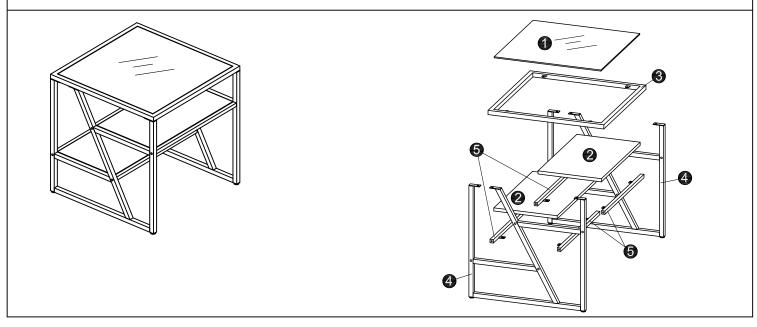
For product assistance and warranty information. please contact the seller before return this product.

Please provide us with following information.so that it will be easier to resolve your problem smoothly.

1.Order ID:

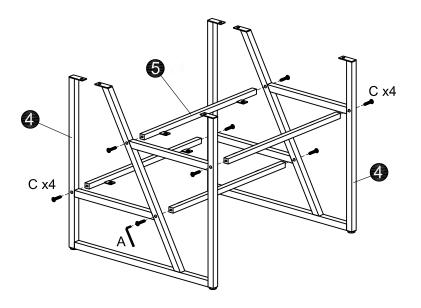
2. Pictures of Your Items Damage or Parts Missing:

Thank You for Purchasing Our Furniture. It's an Honor to Be in Your Home!



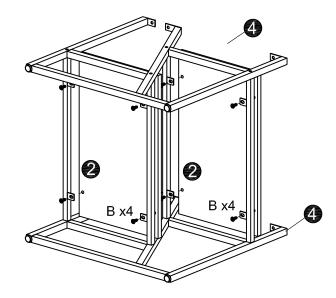
NOTED:Pls do not tighten all bolts until the products is assembled completely.

Step 1

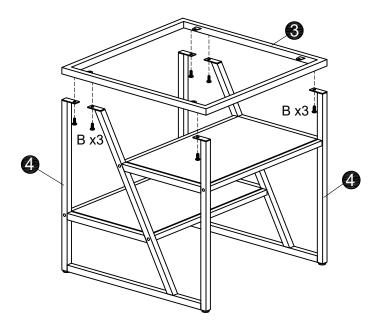


A **└** 1PC C **☞** 8PCS

Step 2



Step 3



B 🕶 6PCS

Step 4

